LEGEND

- COMPONENT MAY OR MAY NOT BE USED
- TIMER CONSTRUCTION
- TERMINAL CONNECTION
- SPLICE
- IN LINE CONNECTION

TIMER SWITCH

TIMER POSITION	TM-WB	TM-OR	BK-BU-V	BK-BU	BK-R	T-WR	T-BU
AUTO-REGULAR							■
AUTO-SOFT/LOW HEAT							■
COOL DOWN AIR	⓪	⓪	■				■
END OF CYCLE							
TIMED-REGULAR							■
TIMED-SOFT/LOW HEAT							■
GUARD			■		+		

LEGEND
- □ = OPEN
- ▨ = CLOSED
- ■ = DOESN'T MATTER
- ⓪ = EITHER (NOT BOTH)
- ⊞ = CLOSED INTERMITTENTLY

MANUFACTURED UNDER ONE OR MORE OF THE FOLLOWING U.S. PATENTS:

3,702,030	3,890,720	4,132,008
3,762,064	3,959,891	4,385,452
3,769,716	3,962,617	4,430,809
3,815,258	4,003,613	4,821,535
3,889,392	4,086,709	

CAUTION: LABEL ALL WIRES PRIOR TO DISCONNECTION WHEN SERVICING CONTROLS. WIRING ERRORS CAN CAUSE IMPROPER AND DANGEROUS OPERATION.
VERIFY PROPER OPERATION AFTER SERVICING.

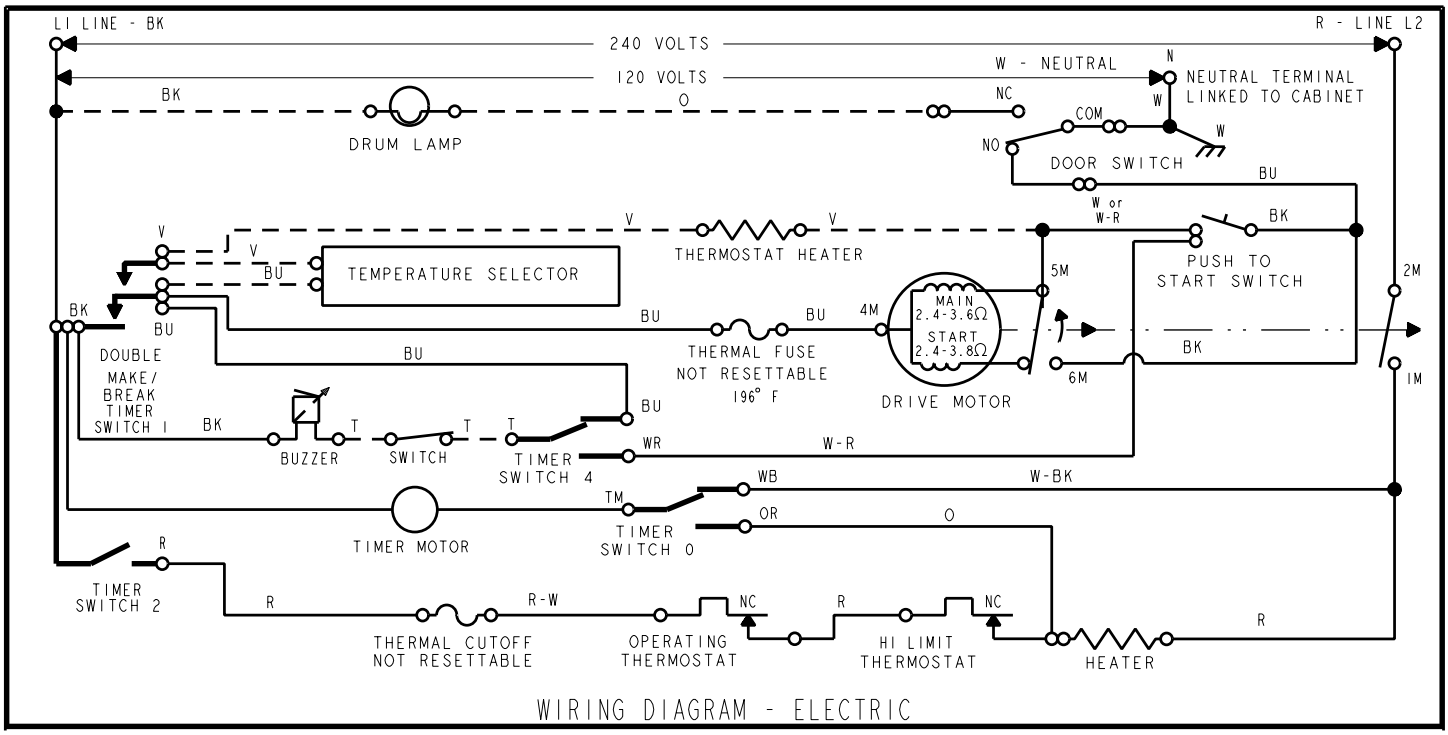

WIRING DIAGRAM - ELECTRIC

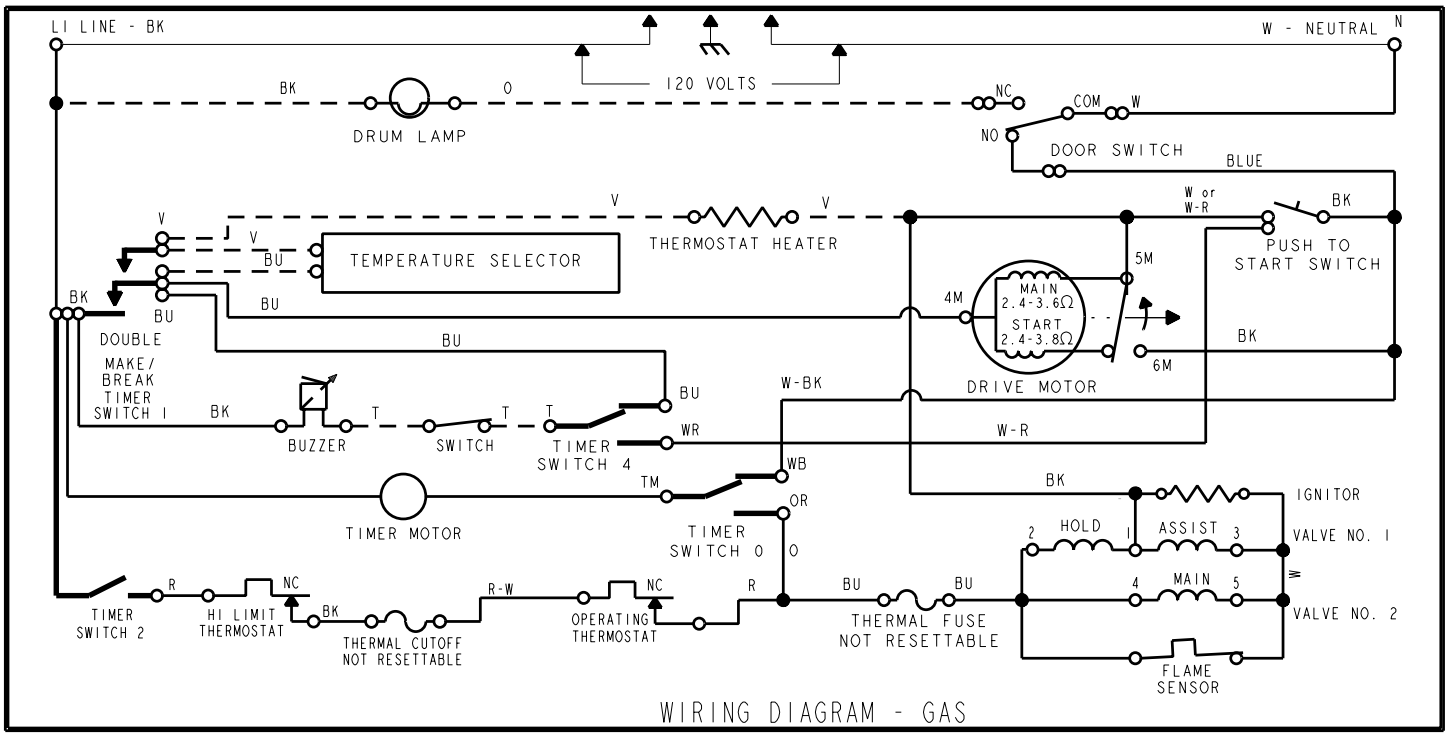

WIRING DIAGRAM - GAS

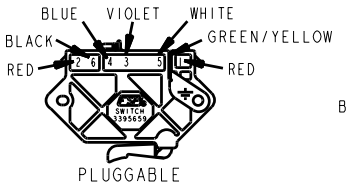

PLUGGABLE DRIVE MOTOR SWITCH

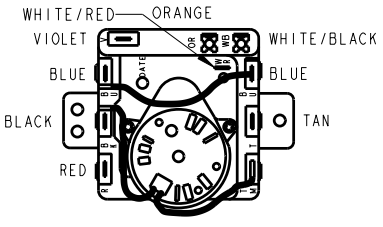

TIMER

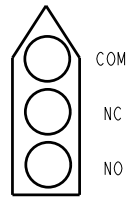

DOOR SWITCH CONNECTOR

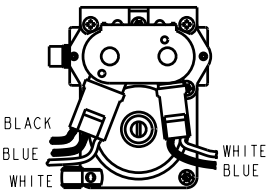

GAS VALVE

LABEL NO.
8576796
REV. B